Additional resources Week 8 (Week beginning 25/05/20)



YOU MAY WISH TO TAKE A BREAK ON MONDAY 25TH MAY and TUESDAY 26TH MAY FOR THE BANK HOLIDAY

If not, I have provided plenty of work and ideas to keep you going!

	Wednesday	Thursday	Friday	
Literacy	Grammar Focus: adverbs	Spelling focus: Test 3&4	Catch-up weekly tasks	
Maths	Symmetry revision	Revision paper 10	Problem solving tasks School colours / bicycle buy	

If you have any questions, please contact me dkelly273@c2ken.net
Continue to send pictures of work or the children learning at home so we can upload these to the school website. Koneill580@c2kni.net
We love to see what you have been getting up to!



Weekly focus: Symmetry within shapes

Use this video to help you revise the idea of symmetry with your child.

https://www.youtube.com/watch?v=SJlhywRfvh8

Worksheets to complete: PPM 253,

Workbook pages: Page 26 &27

Problem solving: Focus on mental maths strategy "making a list"

Maths revision paper (covering many topic areas)

Literacy Week 8

Grammar focus: Adverbs

An adverb is a word or phrase which describes a verb or an adjective. It tells us how, where, when, how much and with what frequency.

For example: The twins played HAPPILY in the park. Noun= twins, Verb = played, adverb = happily The twins played. How did they play? Happily.)

Worksheets: Adverbs (2 pages)

Test 3& 4 - spelling related work ~(1 page)

Revision catch-up: (3 pages)



For the children who are in Group one/two for spellings, your P4 scheme finishes this week.

From next week on, I will be providing a supplementary spelling list and activity until the end of June.

Literacy Revision catch -up : 3 pages FRIDAY

Gr	rammar		
A	Copy these sentences and underline the verbs		
	1 William ran to school. 2	The lorry delivered the fu	rniture.
	3 The woodcutter's wife cried. 4	The snow fell on the trees.	
B	Rewrite these sentences so that they describe	events that happened in the p	ast.
	1 Ihold my coat overmy head. 2	I swim in the waves.	1
	3 I play rounders with my friends. 4	I sit and work at my comp	outer.
Q	Copy each sentence, using 'was' or 'were' to fi	Il the gap.	
	1 William upset to be moved from	om his bedroom.	-
	2 Hansel and Gretelleft in the w	ood.	
	3 Leon thought he the best footb	allerin his class.	
	4 How oldyou last birthday?		Parket I
	5 His grandparents said theyco	ming to stay for Christmo	ıs.
D	Add another word to each word below, to make 1 day 2 post 3 snow		
E	Match each word below with the correct collect	ctive noun from the box.	eam flock
	1 cows 2 netball players 3	geese	orest gaggle
	4 fish 5 trees 6	Lind.	nerd shoal
	Write two adjectives that could be used to de	scribe each of the following.	
	1 a tomato 2 a mouse 3	afire 4 snow	
9	Copy this sentence and underline the three pr	onouns.	
	It was a hot day when they went to see he	erin hospital.	
	1		

Punctuation

- A Copy each sentence, adding the missing punctuation mark at the end.
 - 1 William loved his room
- 2 Can we buy some food

3 What can we do

4 It is my birthday tomorrow

5 Help

- 6 Ouch, that hurt
- B Copy these sentences, adding the missing commas.
 - 1 The snake monkey zebra birds and giraffe watched the tug-of-war.
 - 2 There was a big house a small house a short house a tall house a long house a red house a blue house and a white house.
 - 3 "Come home early" called his Mum.
 - 4 "I will" he replied.
- Copy these sentences, adding the missing speech marks.
 - 1 Tlike adventure stories, said James.
 - 2 Sodol, agreed Jenny.
 - 3 If you look after it, said James, you can read my book.
 - 4 Thank you, replied his sister. I will be very careful with it.
- Neatly copy the paragraph below into your book, adding the missing punctuation and capital letters.

rupert and his friends vinod hansa and kim were playing in the garden. suddenly they heard a scream. did you hear that asked kim it came from the other side of the fence said hansa. help help please come and help called mrs jackson. ive fallen over and i may have broken my leg please come quickly she shouted quick said rupert i'll get help while you all go and look afterher.

Spelling			
Add the prefix	'un' to each word, then	write the meaning o	f the new word.
1 tie	2 happy	3 sure	4 believable
5 even	6 safe	7 true	8 fair
Write three mor words below.	e words that have the s	ame spelling pattern	as each of the
1 mine	2 sight	3 pile	4 crow
5 brown	6 thrown	7 how	8 kite
Each of these wo correctly, adding	the missing letters. 2 nock	that has been missed 3 lam	
	1999		4 thisle
5 rite	6 born	6 wistle	8 crum
Write a contract	ion for each pair of wo	rds.	
1 itis	2 I will	3 we are	4 you would
5 shall not	6 would not	7 there is	8 we will
Write the plural of	of each of these words.		
1 mat	2 bush	3 torch	4 ditch
5 box	6 baby	7 trolley	8 spy
Add 'ing' to each o	of these words.		
1 hop	2 jump	3 sing	4 rip
5 clap	6 live	7 paddle	8 fiddle
	A CONTRACT		J

Adverbs - 2 pages WEDNESDAY

1. The snail crawled	The state of the second state of the second state of the second s
6. James ran	in the park ate up all the cows in the field and won the race.
8. You must play	and we all got very wet. or someone will get hurt. turned Adam into a toad. after the ball.
excitedly slowly of heavily sweetly	cruelly carefully brightly quickly happily greedily

Having Fun with Adverbs

Try using some descriptive words that directly refer to something mentioned in a sentence. Look at these examples:

"Pass me the chocolate please," Emily said sweetly. "I'm the fastest runner in the school," Ted replied swiftly. Complete the sentences below by choosing a word from the brackets "I've just found the light switch," Adam said ______ (brightly, easily, happily) "The wind is very strong," Yasmine cried _______ (anxiously, breezily, wearily) "Let me stomp on that can," Robert said ____ (dreamily, crushingly, fearlessly) • "I need a drink of water," Samuel said (eagerly, carefully, dryly) "Look both ways before you cross the road," James said _____ (sadly, excitedly, carefully) "This apple isn't ripe," Eleanor said ______ (sourly, thankfully, hopefully) Now make up 4 more examples of this type of sentence 1. 2. 3. 4.

Spelling focus: 1 PAGE THURSDAY

DAY 3	DAY 4
1. Circle the word that has a v sound at the end.	Circle the word with NO oo (blue) sound. grew gone room
self have off	2. Rewrite the misspelt word.
Write the jumbled word correctly. I ouwld like to visit Rome.	Every nite we eat dinner at the table.
	tune.
Circle the word that is spelt correctly.	3. Which word means a buzzy insect?
could coold cud	be bee 4. Add y to make a new word.
4. Add <i>re</i> to make a new word.	wind told
part build	
5. Write the plural form of <i>dress</i> .	5. Write the singular form of benches .
6. Circle the word closest in meaning to many. none lots few	6. Circle the word closest in meaning to father.
7. Circle the opposite of front.	mother dad uncle
top back bottom	7. Circle the opposite of quick .
8. Circle the rhyming words.	lusi sion
walk warm talk	8. Circle the rhyming words. paddle middle riddle
9. Add punctuation to the end of the sentence.	9. Add punctuation to the end of the sentence.
My baby sister drinks milk from a bottle	7. Add participation to the end of the solitones.
10. Add three capital letters.	What is the fastest way to your house
when my family goes to spain, we will stay	10. Add four capital letters.
in madrid.	i saw kate's dog, samson, on wednesday.
11. Circle the noun.	11. Circle the adjective.
Oranges are very juicy.	Samson is a massive dog.
12. Circle the adjective.	12. Circle the verb. I fell on the rocks.
Dad has a beautiful garden.	13. Finish the pattern.
13. Circle the past tense form of sleep.	I slice. You slice. He
sleeped sleepy slept	
7.6 to 2000 Ota	14. has or have?
14. is or are? She very tall.	He a big house.
15. Circle the words that make the shortened word I've .	a sig nouse.
l of I have I am	15. Circle the letters left out to make the shortened word I've .
Tuni Tuni	ha do wi

Maths: THURSDAY

Revision - Paper 10

1st of November 1993 can be written as 1.11.93. Here are some birthdays written this way.

Anna was born 20.10.95

Carl was born 21.2.92

Karen was born 23.8.94

Martin was born 24.5.93

In which month was each child born?

- 1 Anna
- 2 Carl
- 3 Karen
- 4 Martin
- 5 _____ is the eldest.
- 6 _____ is the youngest.

Here is an easy way to add up three numbers which come after each other.

$$1+2+3=6$$
 which is the same as

$$3 \times 2 = 6$$

$$5 + 6 + 7 = 18$$
 which is the same as

Now do these in the same way.

13 If Jack was 4 years older he would be the same age as Jill.

Jill is 13. How old is Jack?

. years

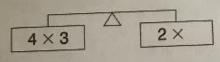
14 Add together 4 and 7 and then take 5 from your answer.

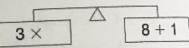
How many do you have now?

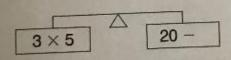
15 Put a ring round any number that is a multiple of 3 and 5.

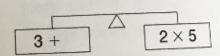
- If 4 comics cost £3.00, what is the cost of one?
- 21 How much would 5 comics cost?
- 22 Annabel is 2 years older than Mary. Mary was born in 1996. What year was Annabel born?

23-26 Fill in the missing numbers to make the scales balance.

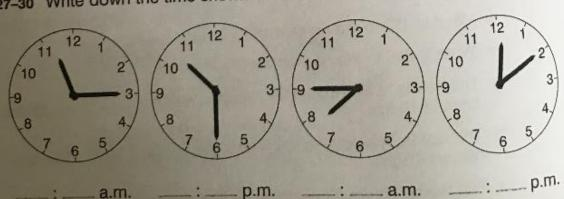




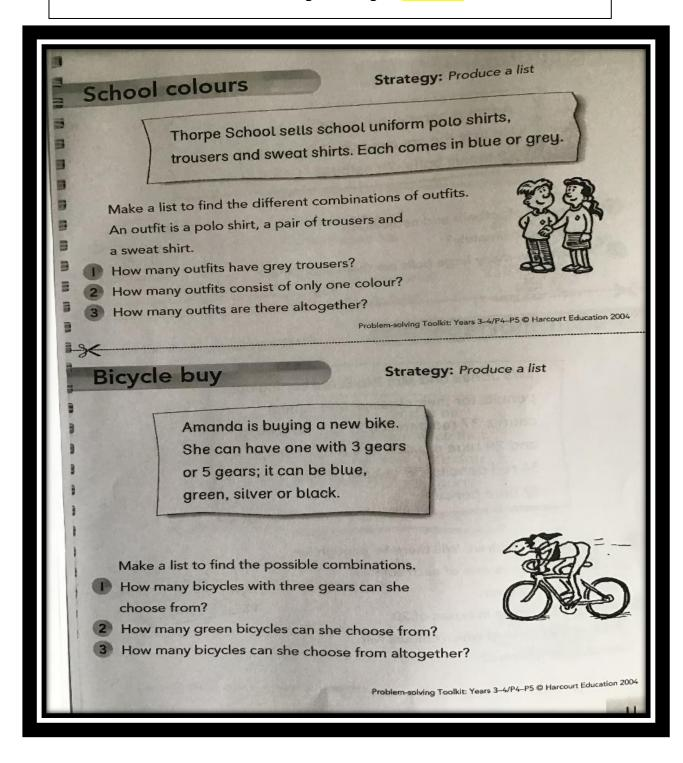




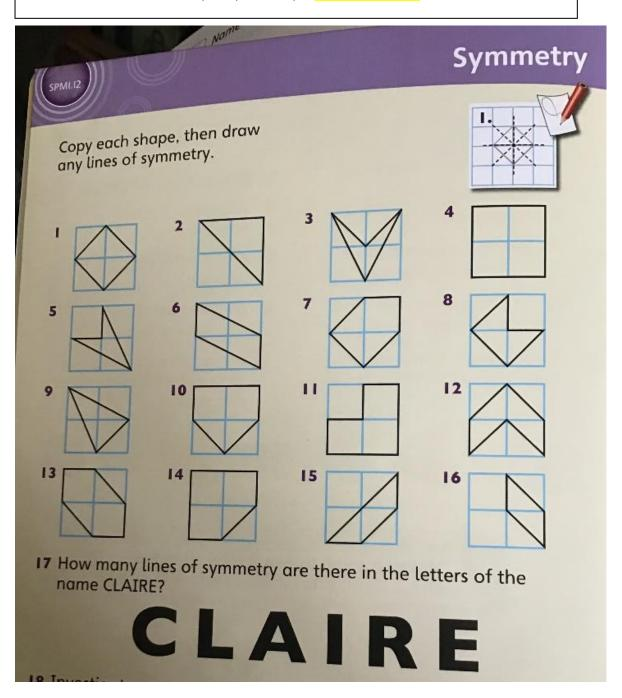
27-30 Write down the time shown on each clock below.



Problem Solving challenge: FRIDAY



Shape Symmetry: WEDNESDAY




Lines of symmetry



Check the lines of symmetry by laying a pencil or the edge of a ruler along each shape. Then write how many lines of symmetry each shape has.






10 Choose a shape to copy, then draw its lines of symmetry.



Design your own symmetrical pattern.



I can visualise and count lines of symmetry



- I Draw 2 shapes of your own and label them h and i.
- 2 Copy and complete the table.

	no lines of symmetry	I line of symmetry	2 lines of symmetry	3 lines of symmetry	more than 3 lines of symmetry
a			1		
b					
c					
d					
е					
f					
g					
h					- 10
i					

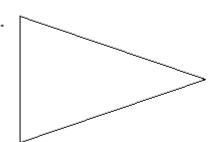
Symmetry

Draw all the lines of symmetry on these shapes.

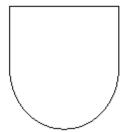
I.

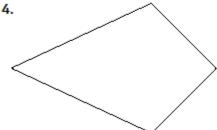


2.

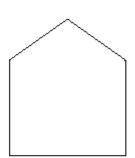


3.






5.



6.



7.



8.





I can draw lines of symmetry on simple shapes

Shape, position and movement: Applying and using